# Swagelok<sup>®</sup> Welding System M200 Power Supply



# Features

- Power supply for reliable, consistent orbital gas tungsten arc welding
- Up to 200 A peak output capability
- Easy-to-use color touch screen in multiple languages
- Integrated mass flow controller automatically controls OD shield gas flow
- Optional automatic ID purge system available
- Weighs approximately 50 lb (23 kg)
- Compatible with Swagelok welding system weld heads



#### 2 Tubing, Tubing Tools, and Welding System

#### **Features**

The Swagelok welding system M200 power supply offers precision and control combined with easy-to-use touch-screen operation for orbital welding.

- High-resolution 12.1 in. (30.7 cm) color SVGA industrial touch screen
- Integrated mass flow controller automatically controls OD shield gas throughout the weld cycle
- Up to 200 A peak output capability
- Multiple weld procedure data entry options
  - Automatic weld procedure generation includes 15 different material options
  - Simplified manual weld procedure entry
- Monitoring and recording of weld output performance
- Low EMI arc start technology
- Multiple language capability, including Chinese (simplified and traditional), English, French, German, Japanese, Korean, Russian, Spanish, and Swedish
- Meets CE, RoHS (EU), CCC (China), and Canadian requirements

# **Technical Data**

#### Power

Input: 100 to 230 V (ac); Output: 2 to 200 A (dc)

#### Service Ratings<sup>①</sup>

Input	Average Output	Duty Cycle <sup>②</sup>
100 V/20 A	95 A	100 %
115 V/20 A	100 A	100 %
200 V/20 A	140 A	60 %
230 V/16 A	120 A	100 %
230 V/16 A	200 A	25 %

 See the Swagelok M200 Power Supply User's Manual, MS-13-212, for duty cycle at temperature.

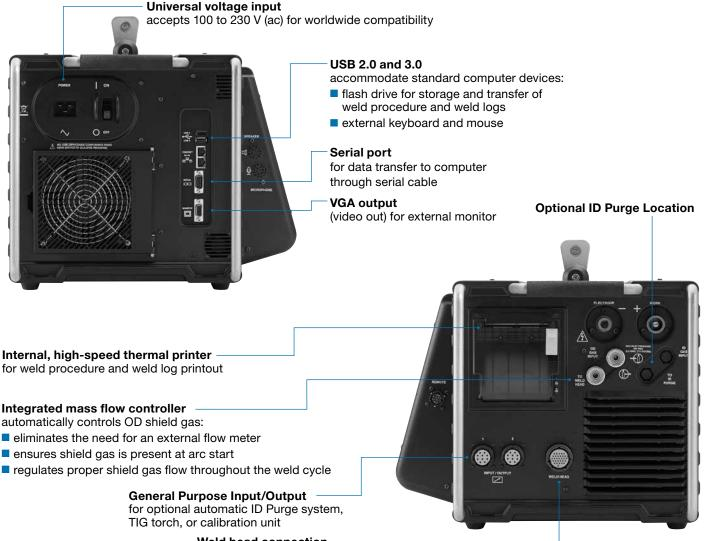
 $\ensuremath{\textcircled{}^{2}}$  Rating without optional fan filter.

#### Dimensions

13.5 H by 22.8 W by 15.5 D in. (34.3 by 57.9 by 39.4 cm)

#### Weight

51.4 lb (23.3 kg)

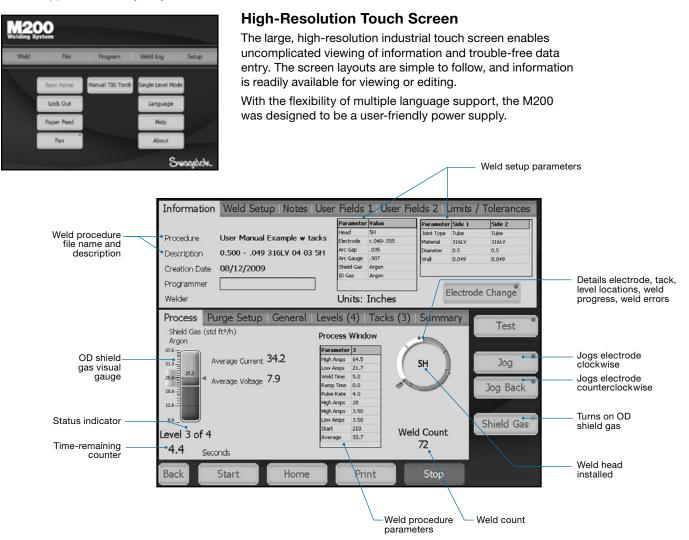


Weld head connection features quick, quarter-turn design



# Operation

The Swagelok M200 power supply offers simple, user-friendly setup and operation. Screen appearances may vary with accessories in use.



## **One-Touch Adjustments**

Weld procedures are easily adjusted. One-touch adjustments can be made to alter the average current value for individual levels. Additionally, values for specific settings can be entered manually. The need to scroll through multiple screen displays is minimized, as all parameter information is just one touch away.

Procedure	SS 1_2 x .049	Programmer	User manual example	
Joint Type	Tube - Tube	• Units	Inches	•
Material	316LV 316LV	• Tube Diameter	0.500	
Purge Gas	304 304L 321	Wall Thickness	0.049	
Levels / Tacks	347 Carbon Steel	Weld Head Type	5H	•
# Levels	Hastelloy C276 Monel A400	Procedure Type	Multi Level -	1 Pass 💌
# Tacks	Titanium Inconel 625 Inconel 825	Save Procedure	Save Proced	ure 💌

# Automatic OD Shield Gas Flow

The integrated mass flow controller automatically controls OD shield gas flow, which promotes consistent weld results and prevents weld head damage caused by a lack of OD shield gas. In addition, a blast purge feature is available, allowing reduced prepurge time and increased production rates.

#### Automatic or Manual Weld Procedure Creation

The easy-to-use graphic interface, including the Auto Create feature, provides rapid weld procedure creation and execution.



4 Tubing, Tubing Tools, and Welding System

### **Ordering Information**

The Swagelok welding system M200 power supply is shipped in a heavyduty, custom case for ease of storage and transport. Power cord, user's manual, and 1/4 in. male Swagelok Quick-Connect stem are included.

To order an M200 power supply, add a plug type designator and user's manual designator to the basic ordering number: **SWS-M200-**

Example: SWS-M200-11-E



Region	Voltage	Plug Type	Designator
Australia, China, New Zealand	230 V 50/60 Hz	AS 3112	) 18
Continental Europe, Korea	230 V 50/60 Hz	CEE 7/7	• 17
Japan, Taiwan	100/115 V 50/60 Hz	NEMA 5-15	) 13
	200/230 V 50/60 Hz	NEMA L6-20 🤇	) 14
India	230 V 50/60 Hz	BS 546 🬔	21
North America	115 V	NEMA 5-15	) 11
	50/60 Hz	NEMA 5-20	) 19
	230 V 50/60 Hz	NEMA 6-15	) 12
United Kingdom	115 V 50/60 Hz	IEC 309	) 15
	230 V 50/60 Hz	BS 1363	) 16

#### **User's Manual**

Language	Designator
Chinese (simplified)	-C
English	-E
French	-F
German	-G
Japanese	-J
Korean	-K
Russian	-R
Spanish	-S

# **Options and Accessories**

#### **Automatic ID Purge Control**

The automatic purge control for the Swagelok M200 power supply provides a complete and fully automated inside diameter (ID) purge system, for a consistent, repeatable weld bead. When this option is combined with the standard integrated mass flow controller (MFC) of the M200 for outside diameter (OD) shield gas, it provides a complete, automated system for purge control.

For more information about the Automatic ID Purge Control, see the *Automatic ID Purge Control* catalog, MS-02-367.

#### **Bar Code Scanner**

The scanner allows fast and accurate data entry. The scanner comes with a 6 ft (1.8 m) cable and accepts 1D barcode format (other bar code formats available on request).



Ordering number: SWS-M200-BARCODE

#### **Calibration Unit**

The M200 calibration unit is used to calibrate the current and voltage of the Swagelok M200 power supply and verify the rotor speed of Swagelok weld heads. This enables



you to ensure the equipment is operating within specification without removing it from service.

Ordering number: SWS-M200-CAL

#### **Printer Paper**

One roll of paper is included with the M200 power supply. Additional packages of rolls can be ordered separately. Each package contains 10 rolls.



Ordering number: CWS-DRP-PAPER

#### **Remote Pendant**

The pendant provides remote operation of primary power supply controls, as well as power supply status indicators. The remote pendant comes with a 15 ft (4.6 m) cable. Extension cable is available.



Ordering number: SWS-M200-REMOTE

#### TIG Torch

Expanding the versatility of the Swagelok M200 welding system, the M200 power supply offers a manual mode that can operate a dedicated manual tungsten inert gas (TIG) torch. This feature meets the needs



of customers who wish to perform manual welding. When combined with version 2.30 or later software, the M200 power supply can serve as a single weld power source for a customer's automated or manual weld needs.

Ordering number: SWS-M200-TORCH-KIT

#### Weld Head Adapter Cable

The weld head adapter cable allows connection from Swagelok weld heads

with multiturn-style connectors to Swagelok power supplies with quarter-turn-style connectors.

Ordering number: SWS-M200-WH-ADPTR



# **Options and Accessories**

#### Power Cord

A 12 ft (3.7 m) power cord is included with the M200 power supply. To order a separate power cord, add a power cord designator from the table to the basic ordering number:

Example: CWS-CORD-1



Square

Example: K-SWS-M200-CORD-18



Region	Voltage	Plug Type		Designator (Square)	Designator (Round)
Australia, China, New Zealand	230 V 50/60 Hz	AS 3112	$\bigcirc$	8	181
Continental Europe, Korea	230 V 50/60 Hz	CEE 7/7	••	7	17
Japan, Taiwan	100/115 V 50/60 Hz	NEMA 5-15		3	13
	200/230 V 50/60 Hz	NEMA L6-20	$\bigcirc$	4	14
India	230 V 50/60 Hz	BS 546		10	21
North America	115 V 50/60 Hz	NEMA 5-15	( <b>1</b> )	1	11
		NEMA 5-20	( <b>.</b> -	9	19
	230 V 50/60 Hz	NEMA 6-15	<b>•</b> •	2	12
United Kingdom	115 V 50/60 Hz	IEC 309	٢	5	15
	230 V 50/60 Hz	BS 1363	••	6	16

① Not RoHS (EU) compliant.

## Stainless Steel Flux

Thicker walls require more heat during gas tungsten arc welding. Swagelok stainless steel flux serves as a reactive agent with the arc, enabling operators to significantly reduce bead width and increase penetration by as much as 300 %. By using Swagelok flux, an operator will be able to reduce the amount of heat required for full penetration and maintain the critical phase balance of the Alloy 2507.

#### **Features**

- Provides deeper penetration, reduced bead width, and reduced heat-affected zone when welding thick-walled tubing.
- Is ideally suited for use with Sandvik Alloy 2507 and other super-duplex stainless steels.
- Allows operators to autogenously weld Alloy 2507 and maintain critical phase balance.
- Kit includes 1 oz (30 mL) stainless steel flux, brush, and measuring cup.

## **Additional Accessories**

Fan filter: SWS-M200-IND-FLTR Port cover: K-SWS-M200-PORT-CVR-KIT

#### Swagelok Weld Heads

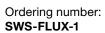
#### See these Swagelok catalogs:

- Series 20, MS-02-128
- Series 5, MS-02-129
- Series 4 and 8, MS-02-130
- Series 10, MS-02-131
- Series 40, MS-02-140
- Series 8 HPH, MS-02-304

Caution: Do not mix or interchange parts with those of other manufacturers.



Weld with Swagelok stainless steel flux





MS-02-342, RevB, August 2017



# About this document

Thank you for downloading this electronic catalog, which is part of General Product catalog Swagelok published in print. This type of electronic catalog is updated as new information arises or revisions, which may be more current than the printed version.

Swagelok Company is a major developer and provider of fluid system solutions, including products, integration solutions and services for industry research, instrumentation, pharmaceutical, oil and gas, power, petrochemical, alternative fuels, and semiconductor. Our manufacturing facilities, research, service and distribution facilities support a global network of more than 200 authorized sales and service centers in 57 countries.

Visit www.swagelok.com to locate your Swagelok representative and obtain any information on features, technical information and product references, or to learn about the variety of services available only through authorized sales centers and service Swagelok.

Safe Product Selection

When selecting a product, the total system design must be considered to ensure safe, trouble-free performance. Function, material compatibility, adequate ratings, proper installation, operation, and maintenance are the responsibilities of the system designer and user.

#### **Warranty Information**

Swagelok products are backed by The Swagelok Limited Lifetime Warranty. For a copy, visit your Swagelok Web site or contact your authorized Swagelok representative.

> Swagelok, Ferrule-Pak, Goop, Hinging-Colleting, IGC, Kenmac, Micro-Fit, Nupro, Snoop, Sno-Trik, SWAK, VCO, VCR, Ultra-Torr, Whitey–TM Swagelok Company Aflas–TM Asahi Glass Co. Ltd. AL-6XN-TM Allegheny Ludlum Corporation AutoCAD-TM Autodesk, Inc. CSA-TM Canadian Standards Association DeviceNet-TM ODVA Kalrez, Krytox-TM DuPont Elgiloy-TM Elgiloy Specialty Metals FM - TM FM Global Grafoil-TM GrafTech International Holdings, Inc. MAC-TM MAC Valves Inc. Microsoft, Windows-TM Microsoft Corp. NACE-TM NACE International Nitronic-TM AK Steel Corporation picofast-TM HansTurck KG Pillar–TM Nippon Pillar Packing Company, Ltd. Rapid Tap–TM Relton Corporation 15-7 PH, 17-7 PH–TM AK Steel Corp. Sandvik-TM SandvikAB Silconert-TM Silcotek Corporation Simriz-TM Freudenberg-NOK SolidWorks-TM SolidWorks Corporation © 2017 Swagelok Company